## 60-inch / Private Access / Bars & Seat

## Oasis 60-inch Shower Compartment With ActivLife 3-Bar (2-horizontal / 1-vertical) And Folding Seat Package

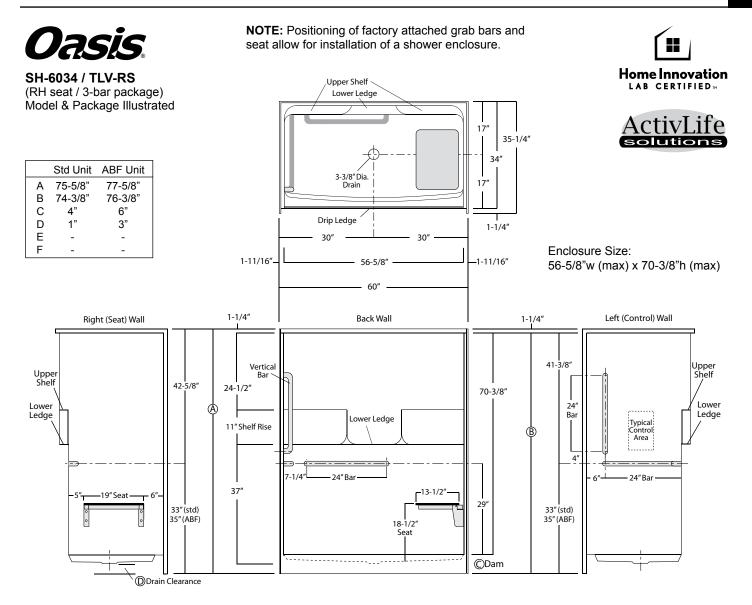


**Specification** – Oasis one-piece FRP gelcoat shower compartment SH-6034, offered in a standard 4-inch or 6-inch (ABF) dam configuration. ActivLife package includes a horizontal bar across the back wall and side wall opposite the seat, a vertical bar on the side wall opposite the seat, and a folding seat.

## Standards Certification:

The shower compartment listed is manufactured in compliance with ANSI Z124 Standards, and certified through an ongoing, independent quality assurance and testing program.

The factory-applied grab bar and seat package are certified through an independent review program.



Dimensions shown are maximum. Due to the nature of the materials involved, actual unit dimensions can vary (tolerances: + / -1/8 inch). Oasis reserves the right to modify or discontinue product and/or associated equipment without prior written or verbal notification or obligation

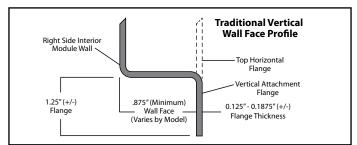
Model ID	Package Code	Description (define configuration referencing seat side)
SH-6034 (Std or ABF) SH-6034 (Std or ABF)	/ TLV-RS (right seat) / TLV-LS (left seat)	60" x 34", center drain shower with 4" (std) or 6" (ABF) dam, and ActivLife 1.50" dia. stainless steel 3-bar and seat package (single horizontal back wall bar, single horizontal and vertical bar on side wall opposite seat, and folding seat).
Powder Coated Bar Pack	(ages (1.25-inch dia.)	
SH 6034 (Std or APE)	/ TL\/ DC \//LT (right cost)	$60^{\circ}$ x $24^{\circ}$ center drain shower with $4^{\circ}$ (std) or $6^{\circ}$ (APE) dam, and Active its 1.25° dia


SH-6034 (Std or ABF)	/ TLV-RS WHT (right seat)	60" x 34", center drain shower with 4" (std) or 6" (ABF) dam, and ActivLife 1.25" dia.
SH-6034 (Std or ABF)	/ TLV-LS WHT (left seat)	white powder coated 3-bar and seat package (single horizontal back wall bar, single
		horizontal and vertical bar on side wall opposite seat, and folding seat).

## Package Notes:

1. Model available without listed package.

- 2. Model available without vertical bar on control side wall, see ActivLife "TL-RS/LS" package code.
- 3. Model available without seat, see ActivLife "BP1-60", "BP2-60", "BP3-60, and "BP5-60" package codes.
- 4. For REINFORCEMENT ONLY for horizontal bars (HUD/FHA-Fair Housing), see ActivLife "FH" package code.
- 5. For expanded reinforcement package options, (with or without listed package components), see ActivLife "3SM" and "3SF" package codes.





- Photo 1: Grab Bars: Factory-installed 1.50-inch diameter, concealed attachment, 18 gauge, #304 brushed stainless steel grab bars. Concealed attachment design provides tamper-resistance and minimizes debris collection areas at contact points, compared to common exposed flange bar designs, without compromising bar attachment integrity. (Reinforced areas include a structural core material encapsulated in FRP composite.)
- Photo 2: Grab Bars: Factory-installed 1.25-inch dia. powder coated (in finishes listed above), concealed attachment, 18 gauge, #304 stainless steel grab bars. Concealed attachment design provides tamper-resistance and minimizes debris collection areas at contact points, compared to common exposed flange bar designs, without compromising bar attachment integrity. (Reinforced areas include a structural core material encapsulated in FRP composite.)
- Photo 3: Shower Bench Seat: Factory-installed shower bench seat with non-porous, high-pressure laminate upper and lower surfaces, fused to high-density phenolic core. The seat area secures to an 18 gauge, #304 stainless steel framework, and easily pivots upward to store along the wall without supplemental fasteners. Heavy-duty wall (hinge) bracket design eliminates supplemental legs and is formed from 10 gauge, #304 brushed stainless steel. (Reinforced area includes a structural core material encapsulated in FRP composite.)