

E.L. Mustee & Sons, Inc. 5431 West 164th St. Brook Park, OH 44142

Phone: 216.267.3100 Fax: 216.267.9997 Email: info@mustee.com Web: www.mustee.com

# 62M Mop Service Basin – 24" x 24" x 8<sup>1</sup>/<sub>4</sub>"

**Engineered and built to provide years of service,** Mustee's 62M Mop Service Basin includes all the features most wanted by maintenance and housekeeping professionals. Mustee mop basins are also being installed in homes for a wide variety of cleaning tasks. A complete range of accessories are also available to customize your Model 62M to best meet specific application needs.



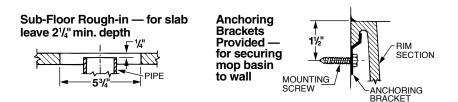
#### Features:

- High impact resistant, one piece molded DURASTONE<sup>®</sup> structural fiberglass
- Generous 8<sup>1</sup>/<sub>4</sub><sup>"</sup> high side walls to contain splashes
- Removable strainer
- Integral molded-in drain with seal for installing to 3" ABS, PVC. (Sch. 80) or cast iron
- Available drain seals for connecting 2" pipe or 3" no-hub soil pipe
- Convenient anchor brackets for securing to wall
- A complete range of mop basin accessories is available to customize your application, see reverse side for details

#### Code Listed:

- 🔹 IAPMO® Listed 🐯
- Warnock Hersey Listed CSA Test Standards: Mop Basin – #B45.0
- American National Standards Institute (ANSI) Specification Z 124.6 (ANSI)
- American Society of Testing and Material (ASTM) D 635, E 84 and E 162
- CAN/ULC S102-07 Burn and Smoke Test

Model	Color	I.P.S.	Size
62M	White	3	24" wide x 24" deep



**General:** Furnish and install as shown on plans, Mop Service Basin model 62M, as manufactured by E.L. Mustee & Sons, Inc. Unit to be one-piece, molded fiberglass made with matched metal molds using extreme heat and pressure. Height shall be  $81_4^{"}$  with not less than  $3_4^{"}$  wide shoulder. Size  $24^{"} \times 24^{"}$ . Drain shall be integrally molded, complete with drain seal for installation of  $3^{"}$  ABS, PVC (Sch. #80) and iron pipe. Removable stainless steel strainer. Performance tested to meet or exceed ANSI Specifications Z 124.6. Weight 45 lbs. Install in compliance with local codes.

# MUSTEE Mop Basins are ideal for....



Washing Muddy Toys

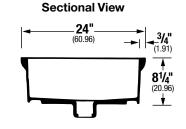
### Pet Washing

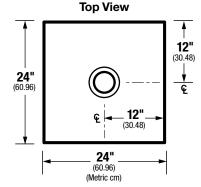
#### Garden Tool Cleanup

#### To reorder, specify ADV-357

Notice: Our continuous commitment to product improvement may result in changes to product specifications without notice. Patented and patents pending. ADI/5-10/NM. Made and Printed in U.S.A.

Specifications







E.L. Mustee & Sons, Inc. 5431 West 164th St. Brook Park, OH 44142 Phone: 216.267.3100 Fax: 216.267.9997

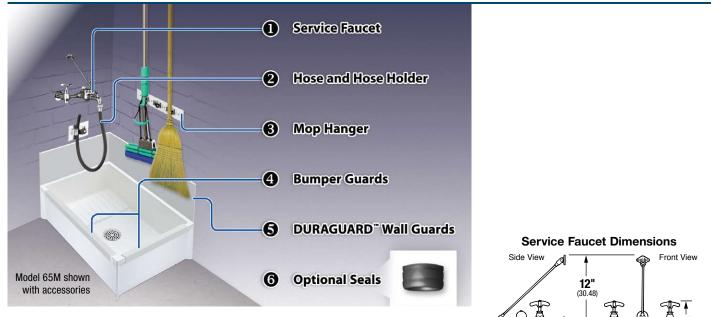
Email: info@mustee.com Web: www.mustee.com

8'

(2032)

(Metric cm)

# **Mop Service Basin Accessories** (Order Separately)





# Service Faucet

### Model 63.600A

Chrome plated brass service sink faucet, 1/2" pipe eccentric inlets on 8" centers. Vacuum breaker integral stops, chrome plated (H&C) handles, <sup>3</sup>/<sub>4</sub>" hose end spout with pail hook, top reinforcing bar and mounting bracket. Shall meet ANSI Specifications A112.1.1, Section 2.9 (ANSI and A112.18.1 M, CSA Listed.



# 2 Hose and Hose Holder

### Model 65.700

Heavy duty 5/8" dia. reinforced 31" rubber hose with brass couplings on one end. Spring loaded, molded rubber hose holder mounts on stainless steel wall plate.



## 8 Mop Hanger

Model 65.600

Three spring-loaded rubber holders mounted to a 3" x 24" stainless steel wall plate.



### **Bumper Guards** Available in high impact resistant molded vinyl (3 versions) or stainless steel (2 versions).

Model **High Impact-Resistant Vinyl** 62.401 211/2" Long, Fits Model 62M 63.401 203/4" Long, Fits Model 63M & 65M 65.403 323/4" Long, Fits Model 65M

Model Stainless Steel 63.403 20<sup>3</sup>/<sub>4</sub>" Long, Fits Model 63M & 65M 65.404 323/4" Long, Fits Model 65M

**9**¾

(24.76)



## **S** DURAGUARD<sup>™</sup> Wall Guards

Model 67.2424 Two panels & bracket for 24" x 24" corner 67.24C One panel & corner bracket Protects wall surfaces from splashing and damage from imp

louei
7.24C One 24" panel & corner bracket
7.36C One 36" panel & corner bracket
mpacts, 12" height, 20 gauge #304 stainless steel.



### **6** Optional Seals For installations with the following pipe connections:

Model 65.308 For 2" PVC, ABS and iron 65.309 For 3" PVC, ABS and iron, (Included w/mop basin)

Model 65.311 For 3" soil pipe (No-Hub)



6