Weymouth® Technical Specification Towel Ring YB8486

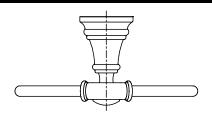
Stock Numbers:

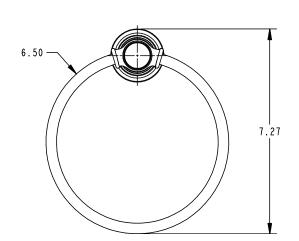
- □ YB8486BN Towel Ring Brushed Nickel Finish
- □ YB8486CH Towel Ring Chrome Finish
- □ YB8486ORB Towel Ring Oil Rubbed Bronze Finish
- YB8486NL Towel Ring Polished Nickel Finish

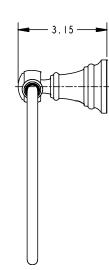
Materials:

Towel Ring base and ring are constructed of zinc.

Dimensions:







Installation Instructions:

- 1. Remove the mounting bracket from the body by loosening the setscrew.
- 2. Position the assembled unit on the wall where desired.
- 3. Lightly mark the outline of each base.
- Center a mounting bracket within each base outline with "UP" facing you.
- Mark the 2 large hole locations of each mounting bracket.
- 6. Attach each mounting bracket to the wall, using the wall anchors provided
- 7. Mount each base on the corresponding mounting bracket. Check and make sure that the base set screw hole(s) are facing down. Assemble a set screw to each base. Use the allen wrench included in hardware kit to tighten each set screw and secure the assembly to the mounting bracket(s).

Cleaning Instructions:

To preserve the fine finish of this product, clean only with a soft damp cloth. Dry well. Do not use commercial or abrasive cleaners.

Stock Number:	Towel	Ring
By Creative Specialties		



25300 AL MOEN DRIVE • NORTH OLMSTED, OH 44070 CORPORATE HEADQUARTERS: (800) 321-8809 • FAX: (800) 848-6636 INTERNATIONAL: (440) 962-2000 • FAX: (440) 962-2726 CUSTOMER SERVICE (USA): 800-882-0116 • FAX: (888) 379-2720 WWW.MOEN.COM