

Specifications

FAUCET DESCRIPTION

- Metal construction with various finishes identified by suffix
- Brass swivel ball assembly

OPERATION

- Self pressurizing design that provides strong performance regardless of line pressure
- Single spray function

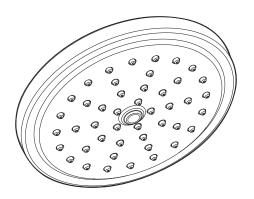
FLOW

- Showerhead is designed to deliver 2.5 gpm (9.5 L/min) at 80 psi
- EP suffix models are limited to 2.0 gpm (7.76 L/min) at 80 psi

- Third party certified to CSA B125.1/ASME A112.18.1 and all applicable requirements referenced therein EP suffix models are IAPMO Green listed and third party certified
- to WaterSense®

WARRANTY


- Lifetime limited warranty against leaks, drips and finish defects to the original consumer purchaser
- 5 year warranty if used in commercial installations

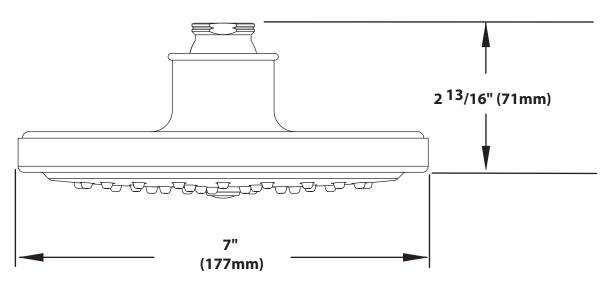


7" Rainfall Showerhead

Models: S176 series







CRITICAL DIMENSIONS

(DO NOT SCALE)

FOR MORE INFORMATION CALL: 1-800-BUY-MOEN

www.moen.com