# **MOEN**<sup>®</sup>

# **Specifications**

#### **DESCRIPTION**

- Metal construction with various finishes identified by suffix
- Adjustable temperature limit stop
- 1/2" IPS/CC connections
- For use with a Posi-Temp® pressure-balancing valve
- Includes showerhead, arm and flange

#### **OPERATION**

- Lever style handle
- Handle operates counterclockwise through a 270° arc with off at 6 o'clock and maximum hot at the 9 o'clock position. Shut off in clockwise direction
- Adjustable temperature limit stop to control maximum hot water temperature
- Pressure balancing mechanism maintains selected discharge temperature to  $\pm 2^{\circ}$

#### **FLOW**

- Designed to deliver 1.75 gpm (6.6 L/min) (for models manufactured after 3/1/18)
- Designed to deliver 2.5 gpm (9.5 L/min) (for models manufactured before 3/1/18)

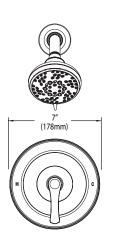
#### **STANDARDS**

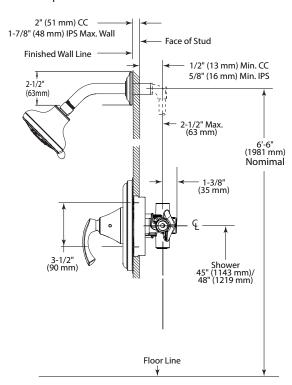
- Third party certified to ASME A112.18.1/CSA B-125.1 and all applicable requirements referenced therein
- ADA ( for lever handle
- Products marked with 1.75 gpm are compliant with California water efficiency regulations
- Meets WaterSense® criteria
- Meets New York City Local Law No. 57

#### WARRANTY

- Lifetime limited warranty against leaks, drips and finish defects to the original homeowner
- 10 year limited warranty when used in a multifamily installation
- 5 year limited warranty when used in a commercial installation

Visit www.moen.com/support for complete details and limitations



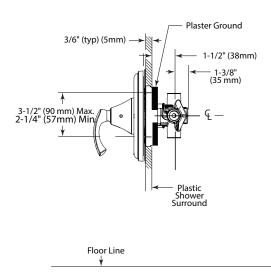




### Tiffin™ Posi-Temp® Single-Handle Shower

MODEL: 82875 Series





## **CRITICAL DIMENSIONS**

(DO NOT SCALE)