LEGACY SERIES SHOWER STALL



26	\square	IMODEL
-nn-	1131	

SH-3636

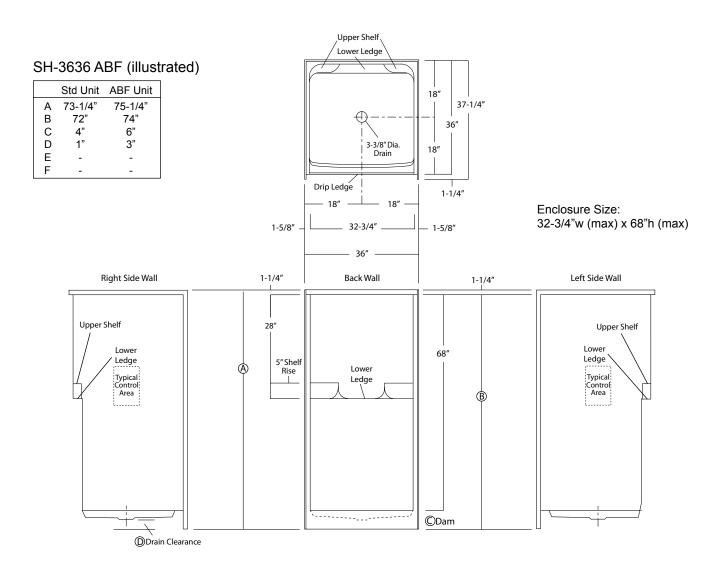
Rough-In Dimensions	36" wide x 37-1/4" deep x 73-1/4" high (w/ 4-inch dam)	
Finished Dimensions	36" wide x 36" deep x 72" high (w/ 4-inch dam)	
Unit Features Home Innovation LAB CERTIFIED	 One - Piece Fiberglass Composite Construction Sanitary Grade Polyester Gelcoat Surface 3-3/8" Dia. Center Drain (see reverse side for location) Elevated Back Wall Shelves Flat Wall Design To Accommodate Grab Bar Applications Low Profile Dam (standard) Textured Floor Pattern Balsa Wood Core Floor Structure 	
Special Notes	 Optional ABF Model (provides 3 Inches of drain clearance) Factory Applied Reinforcement Packages Available Factory Applied Bar Packages Available 	

LEGACY SERIES SHOWER STALL

Order No.: SH-3636 (4" dam)

SH-3636 ABF (6" dam)

36" x 36", one-piece gelcoated fiberglass shower stall with a 4" low profile dam (1" drain clearance), dual upper shelves and lower accessory ledge, wall surround, and center drain.

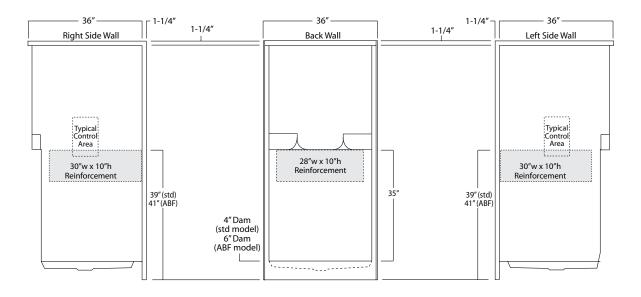




Package Order No.: FH (Fair Housing wall reinforcement)



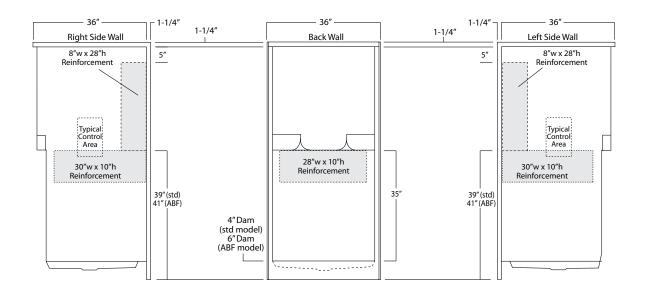
Package Includes: Factory applied, HUD-FHA compliant (Fair Housing), structurally reinforced wall areas (as shown) for independent field application of bars.



Package Order No.: FHV (Fair Housing wall reinforcement)



Package Includes: Factory applied, HUD-FHA compliant (Fair Housing), structurally reinforced wall areas (as shown) for independent field application of bars..



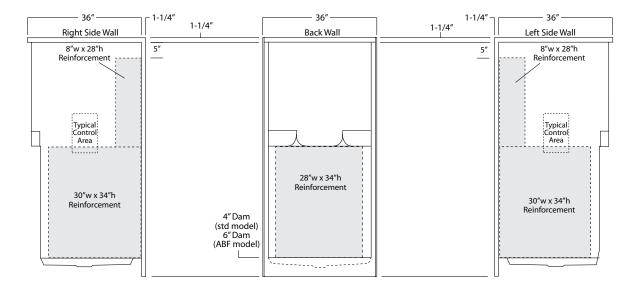


Package Order No.: 3SM (3-side, mid-level wall reinforcement)



Package Includes: Factory applied, 3-side, mid-level, structurally reinforced wall areas (as shown), exceeding 'Fair Housing' (HUD/FHA) requirements, for independent field application of bars.

NOTE: Factory installed component packages available with listed reinforcement.

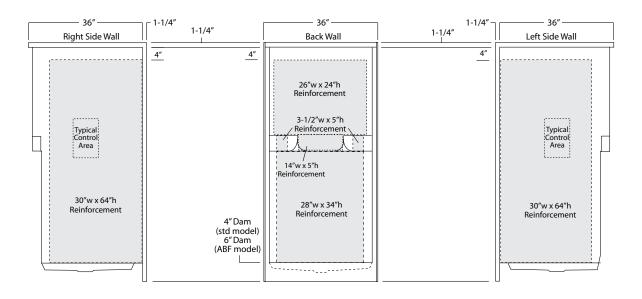


Package Order No.: 3SF (3-side, full-wall reinforcement)



Package Includes: Factory applied, 3-side, full-wrap, structurally reinforced wall areas (as shown), exceeding 'Fair Housing' (HUD/FHA) requirements, for independent field application of bars.

NOTE: Factory installed component packages available with listed reinforcement.





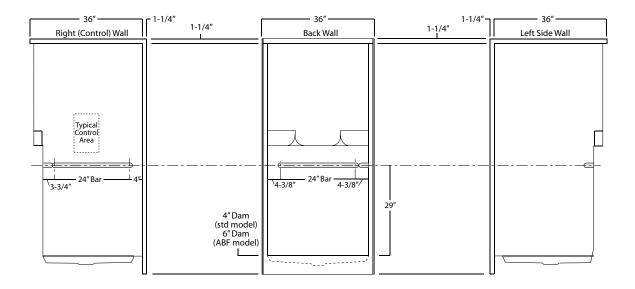
Package Order No.: BP1-(R or L) (2-bar only package)

Upgrade Package No.: BP1-(R or L) WHT (1-1/4" dia., white powder coat, 2-bar only package)



Package Includes: Factory installed, 1-1/2" dia. stainless steel, 2-bar package with basic reinforcement for components (as shown). NOTE: Positioning of factory installed components allow for the installation of a shower enclosure.

NOTE: "R or L" designates RH or LH control wall.



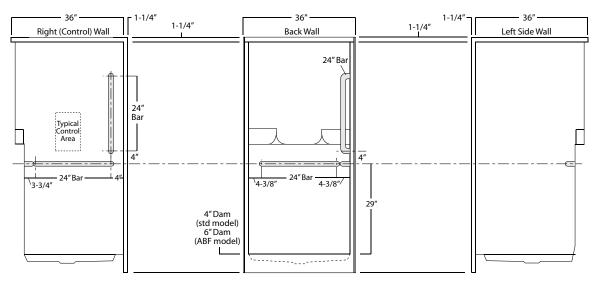
Package Order No.: BP2-(R or L) (3-bar only package)

Upgrade Package No.: BP2-(R or L) WHT (1-1/4" dia., white powder coat, 3-bar only package)

ActivLife solutions

Package Includes: Factory installed, 1-1/2" dia. stainless steel, 3-bar package with basic reinforcement for components (as shown). NOTE: Positioning of factory installed components allow for the installation of a shower enclosure.

NOTE: "R or L" designates RH or LH control wall.



Photographic images may include optional components and appear different than actual product.

Dimensions shown are maximum. Due to the nature of the materials involved, actual unit dimensions can vary (tolerances: +/-1/8 inch)

Oasis reserves the right to modify or discontinue product and/or associated equipment without prior written or verbal notification or obligation.