Job Name:	
Tag#	




Submittal Data Sheet

FDMQ18RVJU / RXL18UMVJUA

1.5-Ton Ducted Concealed Heat Pump System







Hermetically Sealed Swing Type

Complete warranty details available from your local dealer or at www.daikincomfort.com. To receive the 12-Year Parts Limited Warranty, online registration must be completed within 60 days of installation. Online registration is not required in California or Quebec. If product is installed in a commercial application, limited warranty period is 5 years.

Indoor Specifications

	Cooling		Hea	ting
	Н	M	Н	M
Airflow Rate (cfm)	675	572	675	572
		Ĺ	ı	L
	4	73	47	73
Sound (dBA)	35		35	
Dimensions (H × W × D) (in)		9-5/8×	39-3/8 × 31	-1/2
Airflow Inlet (H x W)	(in)	8-3,	/16 x 37-1/2	2
Weight (Lbs)			82	

Outdoor Specifications

Compressor

COp. Cosco.			3 care a 3 mm 8 . 1 p c
Refrigerant		R-410A	
Factory Charge (Lbs)		2.49	
Refrigerant Oil		PVE	(FVC50K)
Airflow Rate (cfm)		Cooling	Heating
		2,418	2,361
Sound Pressure Level (dBA)		į	54 / 55
Dimensions (H × W × D) (in)		28-15/16 × 34-1/4 × 12-5/8	
Weight (Lbs)		130	

Efficiency

Cooling		Hea	ting
SEER	19.4	HSPF	10.3
EER	12.7	СОР	3.8

Performance

Cooling (Btu/hr)		
Rated (Min/Max)	17,600 (9,000 / 20,200)	
Sensible @ AHRI	14,950	
Standard Operating Range	50°F – 115°F	
Extended Operating Range*	-4°F – 115°F	
Rated Cooling Conditions:	Indoor: 80°F DB/67°F WB	

Outdoor: 95°F DB/75°F WB

*With field settings and wind baffle

Heating (Btu/hr)		
1:@ 47° Rated (Min/Max)	21,600 (5,700 / 23,000)	
2: @ 17° Rated	14,600	
3: @ 5° Max: Capacity / COP	21,600 / 2.0	
Operating Range	-13°F – 65°F	

1: Rated Heating Conditions: Indoor: 70°F DB/60°F WB

Outdoor: 47°F DB/43°F WB

2: Rated Heating Conditions: Indoor: 70°F DB/60°F WB

Outdoor: 17°F DB/15°F WB

3: Heating Conditions: Indoor: 70°F DB/60°F WB

Outdoor: 5°F DB/5°F WB

Electrical

	208/60/1	230/60/1
System MCA	19.5	19.5
System MFA	20	20
Compressor RLA	18.25	18.25
Outdoor fan motor FLA	.47	.47
Outdoor fan motor W	76	76
Indoor fan motor FLA	1.22	1.22
Indoor fan motor W	230	230

MFA: Max. fuse amps MCA: Min. circuit amps (A) FLA: Full load amps (A) W: Fan motor rated output (W) RLA: Rated load amps (A)

Piping

Liquid (in)	1/4
Gas (in)	1/2
Drain (in)	1
Max. Interunit Piping Length (ft)	98.5
Max. Interunit Height Difference (ft)	65.6
Chargeless (ft)	32.8
Additional Charge of Refrigerant (oz/ft)	.21

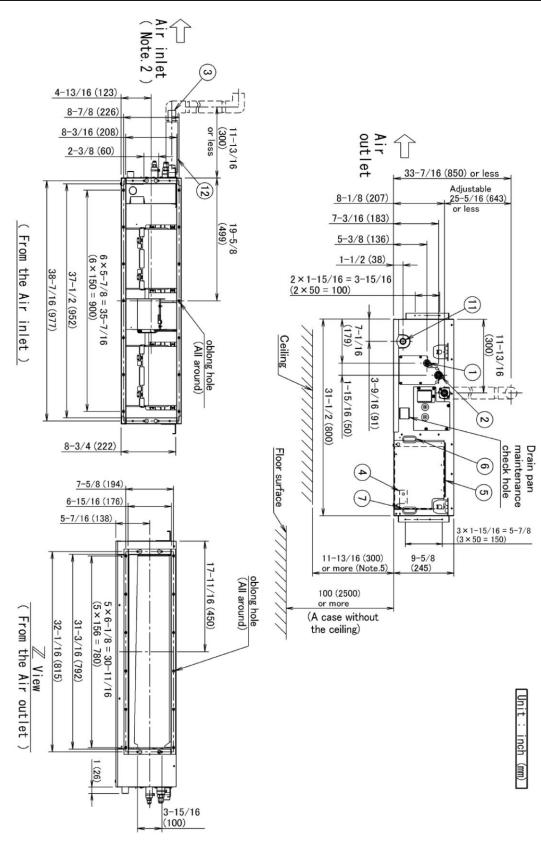
Daikin North America LLC 5151 San Felipe, Suite 500 Houston, TX 77056

(Daikin's products are subject to continuous improvements. Daikin reserves the right to modify product design, specifications and information in this data sheet without notice and without incurring any obligations)

Submittal Creation Date: May 2020 Page 1 of 4

FDMQ18RVJU Dimensional Data

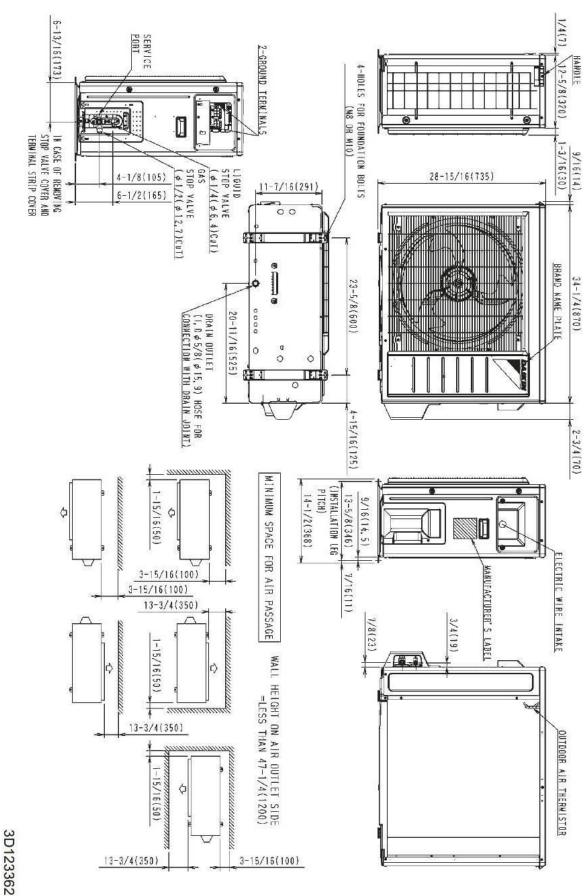




Submittal Creation Date: May 2020 Page 2 of 4

RXL18UMVJUA Dimensional Data





Daikin North America LLC 5151 San Felipe, Suite 500 Houston, TX 77056

(Daikin's products are subject to continuous improvements. Daikin reserves the right to modify product design, specifications and information in this data sheet without notice and without incurring any obligations)

Optional Accessories



	Indoor Unit – One Controller required			
Included	Part Number	Description		
	BRC1E73	Wired Remote Controller		
	BRC082A43	Wireless Remote Controller		
	KRCS01-4B	Remote Sensor		
	DACA-CP2-1	Maxi Orange Condensate Pump (up to 49 ft head)		
	DACA-CP3-1	Mini Condensate Pump (up to 33 ft head)		
	KRP1C74	Wiring Adaptor		
	KRP4A98	Mounting Plate		
	DFBS39A13	MERV 13 Filter Kit		
	AZAI6WSCDKA	DKN Cloud Wi-Fi Adaptor		
	KRP4A71	Group Control Adaptor PCB		
		Outdoor Unit		
Included	Part Number	Description		
	DACA-WB-1	Powder-Coated Wall-Mounted Bracket		
	KEH063A4E	Drain Pan Heater		
	KKP937A4	Drain Plug for OD Unit		
	KPW063B4	Low Ambient Wind Baffle / Air Adjustment Grille (15/18 /24MBH)		
	KKG063A42	Back Protection Wire Net (15/18/24MBH)		
	KPS063A41	Snow hood (intake side plate) (15/18/24MBH)		
	KPS063A44	Snow hood (intake rear plate) (15/18/24MBH)		
	KPS063A47	Snow hood (outlet) (15/18/24MBH)		

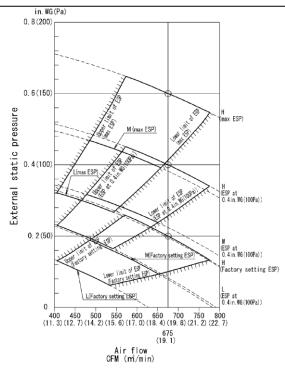
Standard Equipment



Part Number	Description
2261089	Drain Pump
2261096	Float Switch Assy.

External Static Pressure / Airflow Chart





Daikin North America LLC 5151 San Felipe, Suite 500 Houston, TX 77056

(Daikin's products are subject to continuous improvements. Daikin reserves the right to modify product design, specifications and information in this data sheet without notice and without incurring any obligations)

Submittal Creation Date: May 2020 Page 4 of 4