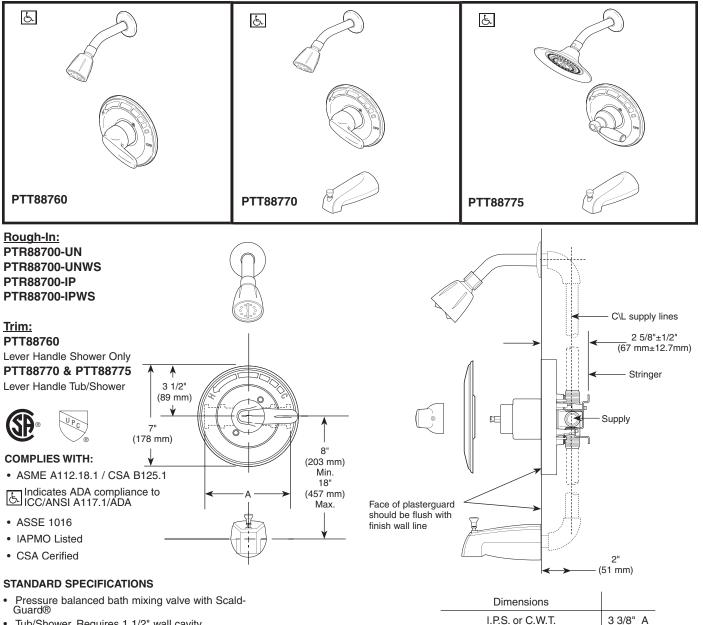
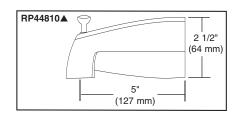


PTT88760 PTT887 PTT88775



- Tub/Shower. Requires 1 1/2" wall cavity.
- · Back-to-back installation capability.
- · Forged brass body.
- Field adjustable means to limit handle rotation ٠ into hot water zone.
- Temperature control to rotate a maximum of 120° from full cold to the maximum temperature.
- Single Handle ٠
- Temperature Only Controlled with Handle •
- Thin wall mounting. •

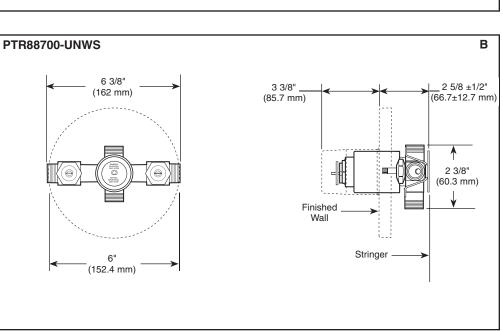




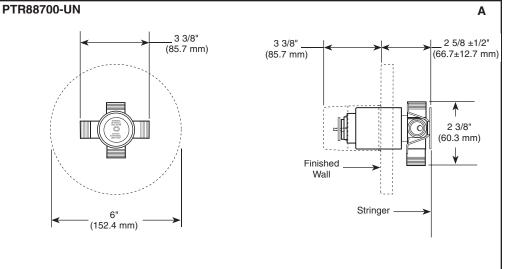


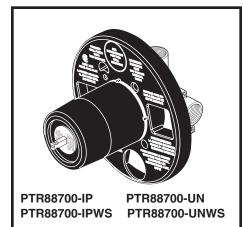
I.P.S. or C.W.T. with stops

6 3/8" B



Rough-In: PTR88700-UN (Case Qty. 12) PTR88700-UNWS (Case Qty. 12) PTR88700-IP (Case Qty. 12) PTR88700-IPWS (Case Qty. 12)







PTR88700-IP PTR88700-IPWS PTR88700-UN PTR88700-UNWS