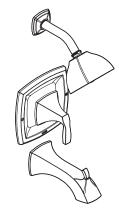


# Specifications




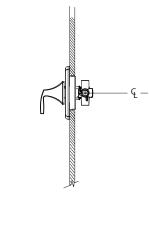
### VOSS™ POSI-TEMP° Single-Handle Tub/Shower Trim Kit

**Models:** T2691 series - valve trim only T2692 series - shower trim only

T2693 series - tub/shower trim

Valves: 62300 series 2500 series





**THIN WALL APPLICATION** 

## **THICK WALL APPLICATION**

### **CRITICAL DIMENSIONS**

(DO NOT SCALE)

#### DESCRIPTION

- Metal construction with various finishes identified by suffix
- Includes showerhead, arm, flange and diverter tub spout

#### **OPERATION**

- Handle operates counterclockwise through a 270° arc with off at 6 o'clock and maximum hot at the 9 o'clock position. Shut off in clockwise direction
- Adjustable temperature limit stop to control maximum hot water
- Pressure balancing mechanism maintains selected discharge temperature to  $\pm 3^{\circ}$

#### **FLOW**

- Showerhead is limited to 2.5 gpm (9.5 L/min) at 80 psi
- EP suffix models are limited to 1.75 gpm (6.6 L/min) at 80 psi
- NH suffix models contain no showerhead

#### CARTRIDGE

- 1222 cartridge design
- Accommodates back to back installations
- Nonmetallic, nonferrous and stainless steel material

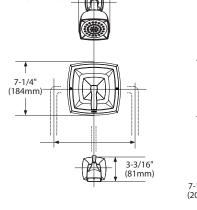
#### **STANDARDS**

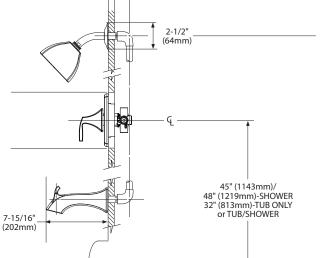
- Third party certified to meet ASME A112.18.1/CSA B125.1 and all applicable requirements referenced therein
- EP suffix models are IAPMO Green listed and third party certified to WaterSense<sup>®</sup>
- **ADA** for lever handle

#### WARRANTY

4-1/16

- Lifetime limited warranty against leaks, drips and finish defects to the original consumer purchaser
- 5 year warranty if used in commercial installations





M•pact™ System

FOR MORE INFORMATION CALL: 1-800-BUY-MOEN

www.moen.com

4/12