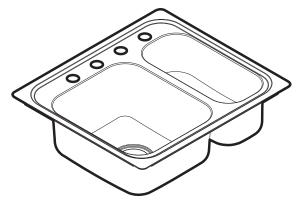


Buy it for looks. Buy it for life.®



SINK DESCRIPTION

- 2000 Series double bowl drop-in sink
- 20 gauge stainless steel, Brushed finish
- · Center drain, 1 to 4 faucet holes as indicated
- U-channel mounting system, hardware included
- SoundSHIELD sound absorbing system

CUT OUT DIMENSIONS

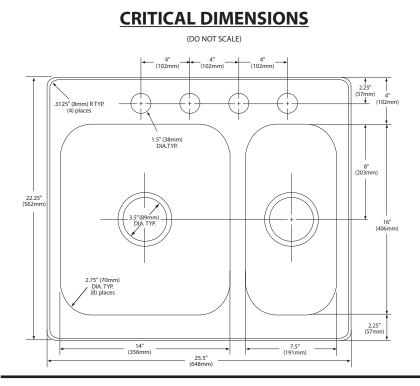
 24 3/8" x 21 3/8" with 3/8" corner radius. Tolerance of plus or minus 1/16" is acceptable

STANDARDS

 Third party certified by IAPMO to meet ASME A112.19.3/CSA B45.4 and all applicable specifications referenced

WARRANTY

• Limited lifetime warranty against material or manufacturing defects to the original consumer purchaser

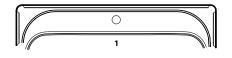


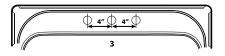
Specifications

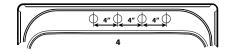
Model	Faucet	Depth-	Drain	Model
Number	Holes	Inches	Placement	Specified
G202714	4	7	Center	

Faucet Hole Configurations

1-1/2" (38mm) diameter faucet holes 4" (102mm) Center

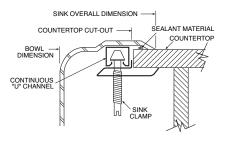








Installation Detail



0016/2015 1 Released 00