KOHLER Roughing-In

K-6589 NORTHLAND™ TILE-IN ENTERTAINMENT SINK

Product Information

Applicable product:		
3-hole sink		K-6589-3
2-hole sink		K-6589-2
Single-hole sink		K-6589-1
Fixture*:		
Basin area	9-1/4" (23.5 cm) x 12" (30.5 cm)	
Water depth	7″ (17.8 cm)	
Drain hole	3-7/8" (9.8 cm) D.	
Faucet holes	1-3/8" (3.5 cm) D.	
Cut-out template	1088742-7	
* Approximate measurements for comparison only.		
Optional accessories:		
Hardwood cutting board		K-6590
Duostrainer _® sink strainer		K-8801

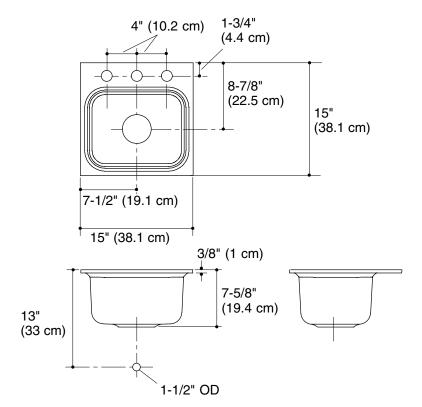
Installation Notes

Install this product according to the installation guide.

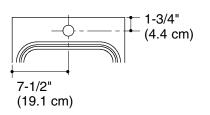
Cutout is 14-1/8" (35.9 cm) by 14-1/8" (35.9 cm) with 1" (2.5 cm) radius corners.

Fixture dimensions are nominal and conform to tolerances in ASME Standard A112.19.1.

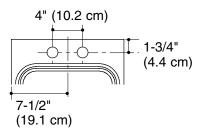
K-6589-3



K-6589-1



K-6589-2



KOHLER®