

no touch flush.

touch









# Upgrade to the no-touch flush for your home.



Nothing to touch means fewer germs to pick up or leave behind. The KOHLER® Touchless toilet flush kit turns a standard toilet into a touchless toilet. Simply hold your hand over the sensor to flush—no touching required. Works with most canister (A) and flapper (B) toilets.

#### **Fits Most Toilets**

Works with canister and flapper toilets

#### Easy to Use

Simply hold your hand over the sensor to activate

#### Hygienic

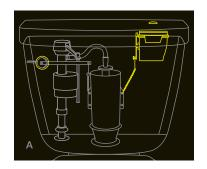
Going touchless means fewer germs to pick up or leave behind

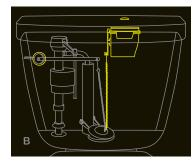
### No Wiring Needed

Powered by 4 AA batteries (included)

## Easy Installation

Kit is quick and simple to install











SKU	Description
K-1954-0	Touchless Toilet Flush Kit*

\*Hole cover in white included. Other colors are available.

Not compatible with dual-flush, top-mount flush, pressure-assist or ballcock valve toilets.







## **Features**

- Fits most toilets and works with canister and flapper flush valves.
- Simply hold your hand over the sensor to activate.
- Powered by 4 AA batteries (included).



For complete listing of available colors, go to kohler.com.

## Codes/Standards

None Applicable

# **KOHLER® One-Year Limited Warranty**

See website for detailed warranty information.

# **Product Specification**

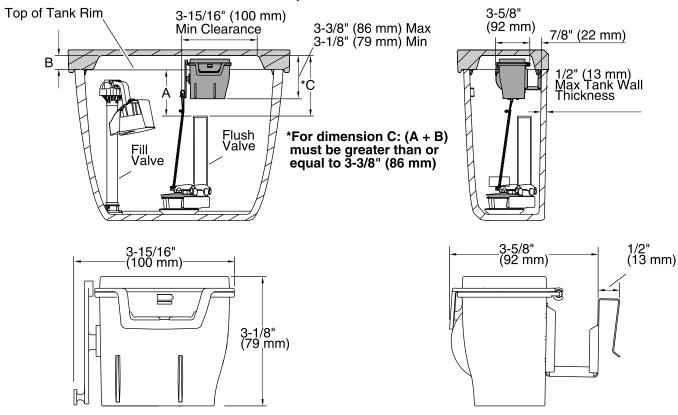
Touchless toilet flush kit shall be 3-15/16" (100 mm) in length, 3-5/8" (92 mm) in width, and 3-1/8" (79 mm) in height. Touchless toilet flush kit shall feature sensor to activate flush. Touchless toilet flush kit shall be KOHLER Model K-1954.







## **Required Clearances**



# **Technical Information**

All measurements are nominal.

### **Installation Notes**

Install this product according to the installation guide.

CAUTION: Risk of property damage: Do not use lithium ion batteries with this product. Exposing lithium ion batteries to water can result in a fire.

The touchless toilet flush kit is not compatible with the following types of toilets: dual flush, ballcock valve, top actuator, and pressure assist.

To confirm that a flapper style flush valve is compatible, verify there are adequate clearances for the tank and lid as illustrated.

To confirm that a canister style flush valve is compatible, view the compatibility list of toilets found on kohler.com, K-1954 product detail page.

