

ALCOTT_{TM}

Features

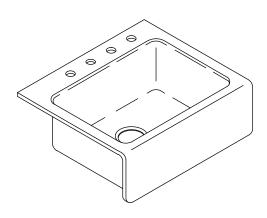
- Fireclay
- Single bowl
- With integral apron
- Available with KOHLER Artist Editions designs
- Under-mount (-5U)
- Tile-in mount (-3 & -4)
- 3-hole (-3), 4-hole (-4), or 5-hole (oversized) (-5U)
- 25" (635 mm) x 22" (559 mm)

Codes/Standards Applicable

Specified model meets or exceeds the following:

ASME A112.19.2/CSA B45.1

APRON FRONT KITCHEN SINK **K-6573**ALSO K-14570, K-14571, K-14572



Colors/Finishes

- 0: White
- Other: Refer to Price Book for additional colors/finishes

Accessories

- CP: Polished Chrome
- Other: Refer to Price Book for additional colors/finishes

Specified Model

Model	Description	Colors/Finishes	
K-6573-3	Apron front kitchen sink – 3-hole tile-in	□ 0	☐ Other
K-6573-4	Apron front kitchen sink – 4-hole tile-in	□ 0	☐ Other
K-6573-5U	Apron front kitchen sink – 5-hole under-mount	□ 0	☐ Other
K-14571	Apron front kitchen sink – 4-hole tile-in – Artist Editions	□ 0	☐ Other
K-14572	Apron front kitchen sink – 5-hole under-mount – Artist Editions	□ 0	☐ Other
K-14576	Apron front kitchen sink – 4-hole tile-in – Artist Editions	□ 0	☐ Other
K-14577	Apron front kitchen sink – 5-hole under-mount – Artist Editions	□ 0	☐ Other

Recommended Accessories		
K-9000	P-Trap	□ CP

Product Specification

The kitchen sink shall be made of fireclay. Sink shall be 25" (635 mm) in length and 22" (559 mm) in width. Sink shall be either under-mount or tile-in mount. Sink shall be single bowl with integral apron. Sink shall be available with KOHLER Artist Editions designs. Sink shall be 3-hole (-3), 4-hole (-4), or 5-hole (oversized) (-5U). Sink shall be Kohler Model K-

ALCOTT_{TM}

Optional Access	ories		
K-8801	Duostrainer _® sink strainer	□ CP	☐ Other

Technical Information

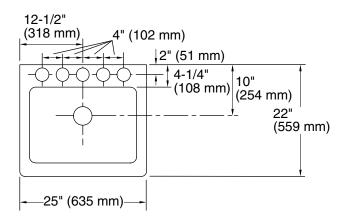
Fixture*:				
Bowl area	21" (533 mm) x 15" (381 mm)			
Water depth	8" (203 mm)			
Drain hole	Ø 3-7/8" (98 mm)			
Faucet holes, under-mount	Ø 2-1/2" (64 mm)			
Faucet holes, tile-in	Ø 1-3/8" (35 mm)			
* Approximate measurements for comparison only.				

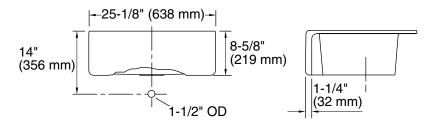
Installation Notes

Install this product according to the installation guide.

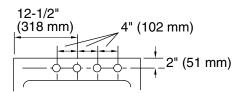
Due to the special nature of this installation, Kohler Co. recommends that an experienced cabinet maker use the actual sink to build the new cabinet or modify an existing cabinet.



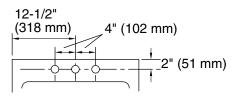




K-6573-4 K-14571 K-14576



K-6573-3



Product Diagram

