FLOOR DRAINS • Round Tops

32200 SERIES

APPLICATION

For use in medium traffic areas, such as car washes, for any type of floor construction where a medium to heavy flow of liquid is anticipated.

SPECIFICATION

JOSAM 32200 Series coated cast iron Floor Drain, shallow two-piece body with double drainage flange, WEJLOC® non-puncturing flashing clamp collar, weepholes, bottom outlet, round top, and medium-duty loose-set anti-tilting SUPER-FLO® grate with perimeter drainage slots.

Available Options

V	-AE	LEVELEZE [®] Adjustable Ext.
V	-81	Slotted Cast Iron Bucket
V	-SD	Special-Duty Grate
	-1	Satin Finish Nikaloy Top
	-2	Satin Finish Bronze Top
	-4	Secondary Flashing Clamp (use with -AE only)
	-7	Ductile Iron Grate
	-13	Dome Grate, Cast Iron
	-13-1	Dome Grate, Nikaloy
	-13-2	Dome Grate, Bronze
	-15	Chained Grate

Acid-Resisting Epoxy

Vandal-Proof Screws Fixed Extension Collar, C.I.

(Specify Hqt.), 2" Std.

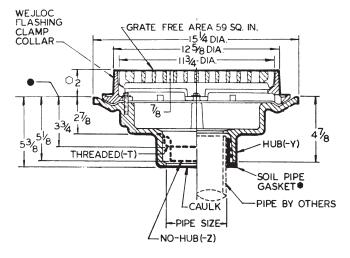
Secured Grate,

- -44-92 Fixed Extension Collar, Galv.
- (Specify Hgt.), 2" Std. -49 3/4" Primer Tap
 - 1/2" Primer Tap
- -50 -84 Stainless Steel Mesh Bucket Liner
- -88 Supplementary Strainer
- -92 Galvanized Cast Iron Parts
- OUTLETS:
 - No-Hub Side Outlet, 2"- 6" -66
 - Threaded Outlet -T
 - -Х Inside Caulk Outlet
 - Hub Outlet with Gasket,
 - 2"-4"
 - -Z No-Hub Outlet

-Y



- 32200 SLOT WIDTH 9/16"
- 32200-1 SLOT WIDTH 7/16"
- 32200-2 SLOT WIDTH 7/16"



- CONFORMS WITH ASTM-C564.
 - THIS DIM. IS 5-3/4" FOR 32208-T.
- Ô ADD 1/4" WHEN FURNISHED WITH NIKALOY OR BRONZE TOP.

FOR OUTLET TYPE SPECIFY -T, -X, -Y or -Z						
TYPE NO.	PIPE SIZE	LBS.	TYPE NO.	PIPE SIZE	LBS.	
32202	2	48	32205	5	50	
32203	3	48	32206	6	49	
32204	4	48	32208	8	46	

32200-81 SERIES

APPLICATION

For use in medium traffic areas, such as car washes, for any type of floor construction where a medium to large flow of liquid is anticipated and a bucket is necessary to collect debris which may clog the waste line.

SPECIFICATION

JOSAM 32200-81 Series coated cast iron Floor Drain, shallow two-piece body with double drainage flange, WEJLOC® non-puncturing flashing clamp collar, weepholes, bottom outlet, round top and removable sediment bucket which supports a mediumduty loose-set anti-tilting SUPER-FLO® grate with perimeter drainage slots.

OPTION N/A:

-ARE

-VP

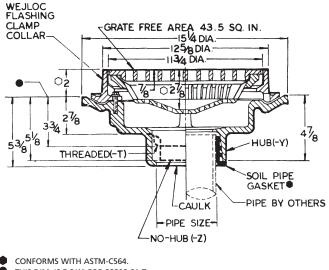
-44

FLOOR DRAINS

-4







THIS DIM. IS 5-3/4" FOR 32208-81-T.

 \bigcirc ADD 1/4" WHEN FURNISHED WITH NIKALOY OR BRONZE TOP.

FOR OUTLET TYPE SPECIFY -T, -X, -Y or -Z							
TYPE NO. PIPE SIZE LBS. TYPE NO. PIPE SIZE LBS.							
32202-81	2	53	32205-81	5	55		
32203-81	3	53	32206-81	6	54		
32204-81	4	53	32208-81	8	51		



FLOOR DRAINS • Round Tops

with -AE LEVELEZE® Extension

32200-AE SERIES

APPLICATION

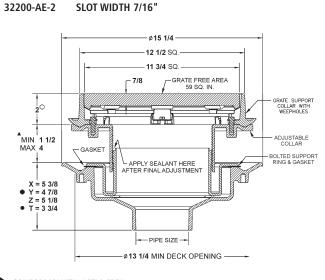
For use in medium traffic areas for any type of floor construction where a medium to heavy flow of liquid is anticipated, such as a car or truck wash. LEVELEZE® adjustable collar permits accurate positioning of grate to meet finished floor level.

SPECIFICATION

JOSAM 32200-AE Series coated cast iron LEVELEZE® Floor Drain with round top, grate support collar with double drainage flange and weepholes, bottom outlet, adjustable collar, bolted support ring, large sump body, and medium-duty, loose-set, anti-tilting, SUPER-FLO® grate with perimeter drainage slots.

OPTION N/A:

-84



CONFORMS WITH ASTM-C564.

32200-AE

32200-AE-1

• THIS DIM. IS 5-3/4" FOR 32208-AE-T.

WITH -4 SECONDARY FLASHING CLAMP 2-1/4" MIN. 4-1/4" MAX.

SLOT WIDTH 9/16"

SLOT WIDTH 7/16"

ADD 1/4" WHEN FURNISHED WITH NIKALOY OR BRONZE TOP.

FOR OUTLET TYPE SPECIFY -T, -X, -Y or -Z								
TYPE NO.	PIPE SIZE	LBS.	TYPE NO.	PIPE SIZE	LBS.			
32202-AE	2	74	32205-AE	5	76			
32203-AE	3	74	32206-AE	6	75			
32204-AE	4	74	32208-AE	8	72			

32200-AE-81 SERIES with -AE LEVELEZE® Ext. & -81 Slotted Cast Iron Bucket

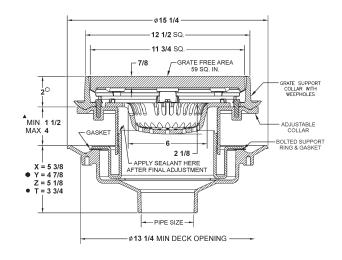
APPLICATION

For use in medium traffic areas for any type of floor construction where a medium to large flow of liquid is anticipated and a bucket is necessary to collect debris which may clog the waste line, such as a car or truck wash. LEVELEZE® adjustable collar permits accurate positioning of grate to meet finished floor level.

SPECIFICATION

JOSAM 32200-AE-81 Series coated cast iron LEVELEZE® Floor Drain with round top, grate support collar with double drainage flange and weepholes, bottom outlet, adjustable collar, bolted support ring, large sump body, and removable sediment bucket which supports a medium-duty, loose-set, anti-tilting, SUPER-FLO® grate with perimeter drainage slots.

32200-AE-81 32200-AE-81-1 32200-AE-81-2 SLOT WIDTH 9/16" SLOT WIDTH 7/16" SLOT WIDTH 7/16"



- CONFORMS WITH ASTM-C564.
- THIS DIM. IS 5-3/4" FOR 32208-AE-81-T.
- ▲ WITH -4 SECONDARY FLASHING CLAMP 2-1/4" MIN. 4-1/4" MAX.
- O ADD 1/4" WHEN FURNISHED WITH NIKALOY OR BRONZE TOP.

	FOR OUTLET TYPE SPECIFY -T, -X, -Y or -Z							
TYPE NO. PIPE SIZE LBS. TYPE NO. PIPE SIZE LE								
	32202-AE-81	2	80	32205-AE-81	5	82		
	32203-AE-81	3	80	32206-AE-81	6	81		
	32204-AE-81	4	80	32208-AE-81	8	78		
	32204-AE-81	4	80	32208-AE-81	8	78		

FLOOR DRAINS

FLOOR DRAINS • Round Tops



32200-AE-SD SERIES

with -AE LEVELEZE[®] Ext. & -SD Special-Duty Grate

APPLICATION

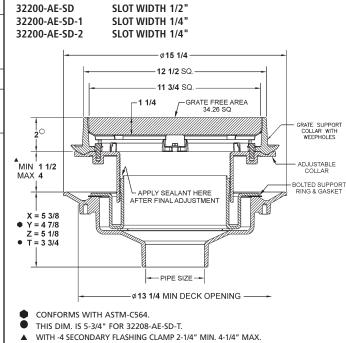
For use in extra heavy traffic areas such as industrial plants and warehouses with heavy forklifts, for any type of floor construction where a medium to large flow of liquid is anticipated. LEVELEZE® adjustable collar permits accurate positioning of grate to meet finished floor level.

SPECIFICATION

JOSAM 32200-AE-SD Series coated cast iron LEVELEZE® Floor Drain with round top, grate support collar with double drainage flange and weepholes, adjustable collar, bolted support ring, large sump body, bottom outlet and loose-set, special-duty grate.

OPTIONS N/A:

-7, -13, -13-1, -13-2



ADD 1/4" WHEN FURNISHED WITH NIKALOY OR BRONZE TOP.

FOR OUTLET TYPE	SPECIEV -T -X -Y or	

SLOT WIDTH 1/2"

SLOT WIDTH 1/4"

SLOT WIDTH 1/4"

32200-SD 32200-SD-1

32200-SD-2

TYPE NO.	PIPE SIZE	LBS.	TYPE NO.	PIPE SIZE	LBS.	
32202-AE-SD	2	87	32205-AE-SD	5	89	
32203-AE-SD	3	87	32206-AE-SD	6	88	
32204-AE-SD	4	87	32208-AE-SD	8	85	

with -SD Special-Duty Grate

7

32200-SD SERIES

APPLICATION

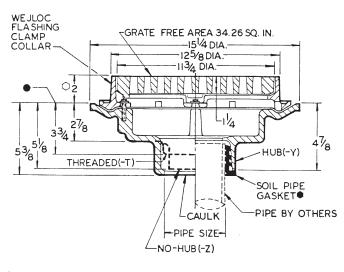
For use in extra heavy traffic areas such as military vehicle garages and loading docks for any type of floor construction where a medium flow of liquid is anticipated.

SPECIFICATION

JOSAM 32200-SD Series coated cast iron Floor Drain, shallow two-piece body with double drainage flange, WEJLOC[®] non-puncturing flashing clamp collar, weepholes, bottom outlet, round top and special-duty, loose-set grate.

OPTIONS N/A:

-4, -7, -13, -13-1, -13-2



CONFORMS WITH ASTM-C564.

• THIS DIM. IS 5-3/4" FOR 32208-SD-T.

ADD 1/4" WHEN FURNISHED WITH NIKALOY OR BRONZE TOP.

FOR OUTLET TYPE SPECIFY -T, -X, -Y or -Z							
TYPE NO. PIPE SIZE LBS. TYPE NO. PIPE SIZE L							
32202-SD	2	61	32205-SD	5	63		
32203-SD	3	61	32206-SD	6	62		
32204-SD	4	61	32208-SD	8	59		

FLOOR DRAINS