

Lustertone[®] Single Bowl Classroom Sinks and Sink Packages – Double Ledge Models DRKR and DRKRQ Series Models DRKAD and DRKADQ Series – A.D.A. Compliant

GENERAL

Highest quality sink bowl seamlessly formed of #18 (1.2mm) gauge, type 304 (18-8) nickel bearing stainless steel. Top Mount.

OTHER

DRKAD(Q)2517, DRKAD(Q)2220, DRKAD(Q)2522 and DRKAD(Q)3119 drain opening is 3-1/2" (89mm) and located centered left-to-right and off-center front-to-back as illustrated. All other drain opening sizes are 3-1/2" (89mm) and centered in bowl as illustrated.

Slotted hole allows for vandal-resistant faucet and bubbler. NOTE: Unless otherwise specified, sink is furnished with 4 faucet holes as shown (see back page).

Sink complies with ASME A112.19.3/ CSA B45.4



Sinks are listed by IAPMO® as meeting the applicable requirements of the Uniform Plumbing Code®, International Plumbing Code®, and National Plumbing Code of Canada.



Both the faucet and the bubbler are classified by Underwriters Laboratories Inc. to **NSF/ANSI61** for residential use.



All sinks 6-1/2" or less in depth are compliant to ADA and ANSI/ICC A117.1 accessibility requirements when installed according to the requirements outlined in these standards.

PACKAGE MODELS ALSO INCLUDE:

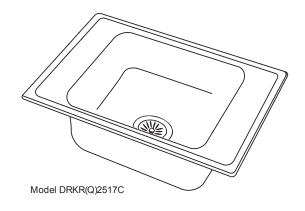
Faucet: LKD2439C Bubbler: LK1141A Drain: LK35



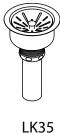
LKD2439C











SEE NEXT PAGE FOR PRODUCT DIMENSIONS.

In keeping with our policy of continuing product improvement, Elkay reserves the right to change product specifications without notice. Please visit elkay.com for the most current version of Elkay product specification sheets.

This specification describes an Elkay product with design, quality, and functional benefits to the user. When making a comparison of others producers offerings, be certain these featrues are not overlooked.

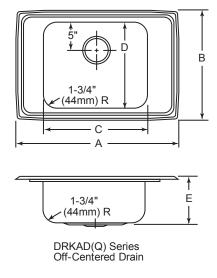


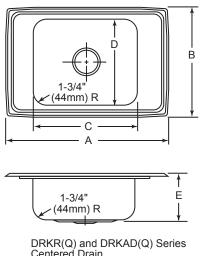
SINK DIMENSIONS*

U-Channel Model	Quick-Clip® Model	Overall L W		Inside Bowl L W D C D F			Cutout in Countertop [1 ¹ / ₂ " (38mm) Radius Corners]		No. of Faucet Holes (see back	3 ¹ / ₂ " (59mm) Drain Opening (see above	Minimum Cabinet
Number DRKR2220C	Number DRKRQ2220C	22	19 ¹ / ₂	131/2	16	7 ¹ / ₂	213/8	18 ⁷ /8	page)	for details) Centered	Size 27
†DRKR2220	†DRKRQ2220	22	191/2	131/2	(406mm) 16 (406mm)	71/2	213/8	187/8	2, 2LM or 4	Centered	(686mm) 27 (686mm)
DRKR2517C	DRKRQ2517C	25 (635mm)	17 (432mm)	16 (406mm)	13 ¹ / ₂ (343mm)	7 ⁵ / ₈ (194mm)	24 ³ / ₈ (619mm)	16 ³ / ₈ (416mm)	4	Centered	30 (762mm)
†DRKR2517	†DRKRQ2517	25 (635mm)	17 (432mm)	16 (406mm)	13 ¹ / ₂ (343mm)	7 ⁵ / ₈ (194mm)	24 ³ / ₈ (619mm)	16 ³ / ₈ (416mm)	2, 2LM or 4	Centered	30 (762mm)
†DRKR2522	†DRKRQ2522	25 (635mm)	22 (559mm)	16 (406mm)	19 (343mm)	7 ⁵ / ₈ (194mm)	24 ³ / ₈ (619mm)	21 ³ / ₈ (416mm)	2, 2LM or 4	Centered	30 (762mm)
DRKR3119C	DRKRQ3119C	31 (787mm)	19 ¹ / ₂ (495mm)	22 (559mm)	16 (406mm)	7 ⁵ / ₈ (194mm)	30 ³ / ₈ (772mm)	18 ⁷ / ₈ (479mm)	4	Centered	36 (914mm)
†DRKR3119	†DRKRQ3119	31 (787mm)	19 ¹ / ₂ (495mm)	22 (559mm)	16 (406mm)	7 ⁵ / ₈ (194mm)	30 ³ / ₈ (772mm)	18 ⁷ / ₈ (479mm)	2, 2LM or 4	Centered	36 (914mm)
DRKAD2220C	DRKADQ2220C	22 (559mm)	19 ¹ / ₂ (495mm)	13 ¹ / ₂ (343mm)	16 (406mm)	**	21 ³ / ₈ (543mm)	18 ⁷ / ₈ (479mm)	4	Off-Centered	27 (686mm)
†DRKAD2220	†DRKADQ2220	22 (559mm)	19 ¹ / ₂ (495mm)	13 ¹ / ₂ (343mm)	16 (406mm)	**	21 ³ / ₈ (543mm)	18 ⁷ / ₈ (479mm)	2, 2LM or 4	Off-Centered	27 (686mm)
DRKAD2517C	DRKADQ2517C	25 (635mm)	17 (432mm)	16 (406mm)	13 ¹ / ₂ (343mm)	**	24 ³ / ₈ (619mm)	16 ³ / ₈ (416mm)	4	Off-Centered	30 (762mm)
†DRKAD2517	†DRKADQ2517	25 (635mm)	17 (432mm)	16 (406mm)	13 ¹ / ₂ (343mm)	**	24 ³ / ₈ (619mm)	16 ³ / ₈ (416mm)	2, 2LM or 4	Off-Centered	30 (762mm)
†DRKAD2522	†DRKADQ2522	25 (635mm)	22 (559mm)	16 (406mm)	19 (343mm)	**	24 ³ / ₈ (619mm)	21 ³ / ₈ (416mm)	2, 2LM or 4	Off-Centered	30 (762mm)
DRKAD3119C	DRKADQ3119C	31 (787mm)	19 ¹ / ₂ (495mm)	22 (559mm)	16 (406mm)	**	30 ³ / ₈ (772mm)	18 ⁷ / ₈ (479mm)	4	Off-Centered	36 (914mm)
†DRKAD3119	†DRKADQ3119	31 (787mm)	19 ¹ / ₂ (495mm)	22 (559mm)	16 (406mm)	**	30 ³ / ₈ (772mm)	18 ⁷ / ₈ (479mm)	2, 2LM or 4	Off-Centered	36 (914mm)

^{*} Length is left to right. Width is front to back.

^{**} Available in 4" (102mm), 4-1/2" (114mm), 5" (127mm), 5-1/2" (140mm), 6" (152mm) or 6-1/2" (165mm) depths. Please consult your sales representative for other depths or modifications.





Centered Drain

[†] Unless otherwise specified, all sinks which do not have suffix "C" are less fittings (no faucet, bubbler or drain), but are drilled for faucet, bubbler and drain as

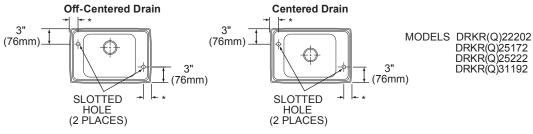


Lustertone[®] Single Bowl Classroom Sinks and Sink Packages – Double Ledge Models DRKR and DRKRQ Series Models DRKAD and DRKADQ Series – A.D.A. Compliant

HOLE DRILLING CONFIGURATIONS

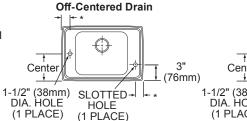
2 HOLE CONFIGURATION

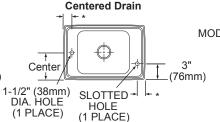








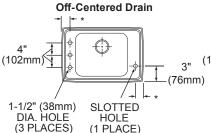


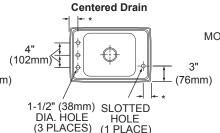


MODELS DRKR(Q)22202LN DRKR(Q)25172LM DRKR(Q)25222LM DRKR(Q)31192LM

4 HOLE CONFIGURATION

MODELS DRKAD(Q)2517**4 DRKAD(Q)2220**4 DRKAD(Q)2522**4 DRKAD(Q)3119**4



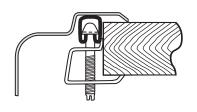


MODELS DRKR(Q)22204 DRKR(Q)25174 DRKR(Q)25224 DRKR(Q)31194

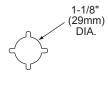
*2-1/2" (64mm) for DRKR(Q)2522 and DRKAD(Q)2522, 2-1/4" (57mm) for all others. **Bowl depths for ADA models: 40 = 4" (102mm), 45 = 4-1/2" (114mm), 50 = 5" (127mm), 55 = 5-1/2" (140mm), 60 = 6" (152mm),

**Bowl depths for ADA models: 40 = 4" (102mm), 45 = 4-1/2" (114mm), 50 = 5" (127mm), 55 = 5-1/2" (140mm), 60 = 6" (152mm) 65 = 6-1/2" (165mm).

U-Channel Type Mounting System



Slotted Hole



Quick-Clip® Mounting system

