

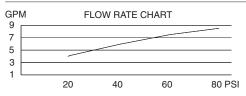
SPECIFICATIONS

SINGLE HANDLE PRESSURE BALANCE TUB & SHOWER FAUCET

Description

- Single handle with self-cleaning two-function showerhead
- 1/2" slip spout fits 1/2" copper or 1/2" IPS stub-out
- Diverter on spout
- · Back to back installation capabilities

Flow & Valving



Standards

- ASME A112.18.1
- CSA B125
- ASSE 1016
- Listed IAPMO/UPC
- Energy policy act of 1992
- ADA Accessibility Guidelines for Buildings and Facilities - 4.27.4 Controls and Mechanisms 🛓

Warranty



D510011 (shown) MELROSE™

With Diverter & Stops: D510011 (Tub/Shower) Ŀ.

With Stops: D500511 (Shower only)

Available Colors & Finish

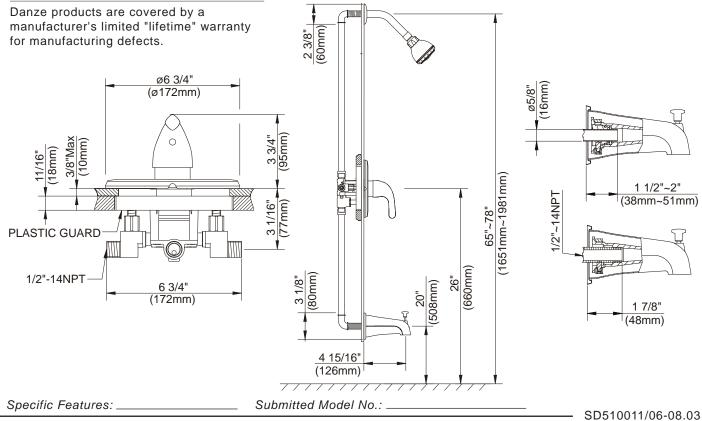
ChromeBrushed Nickel (BN)

Trim Kits: (for use w/pressure balance valves) D510011T (Tub/Shower trim) D500511T (Shower only trim) D500611T (Tub trim w/valve escutcheon) ▲

Special Packaging

- This product also available with valve packaged separate from trim.
- Use with single handle pressure balance valves: D112000BT (w/stops)
- D115000BT (w/o stops) • Valves are combination 1/2" copper sweat,
- Valves are combination 1/2" copper sweat, 1/2" NPT threaded connectors for all ports.

▲ Will be discontinued, limited stock available



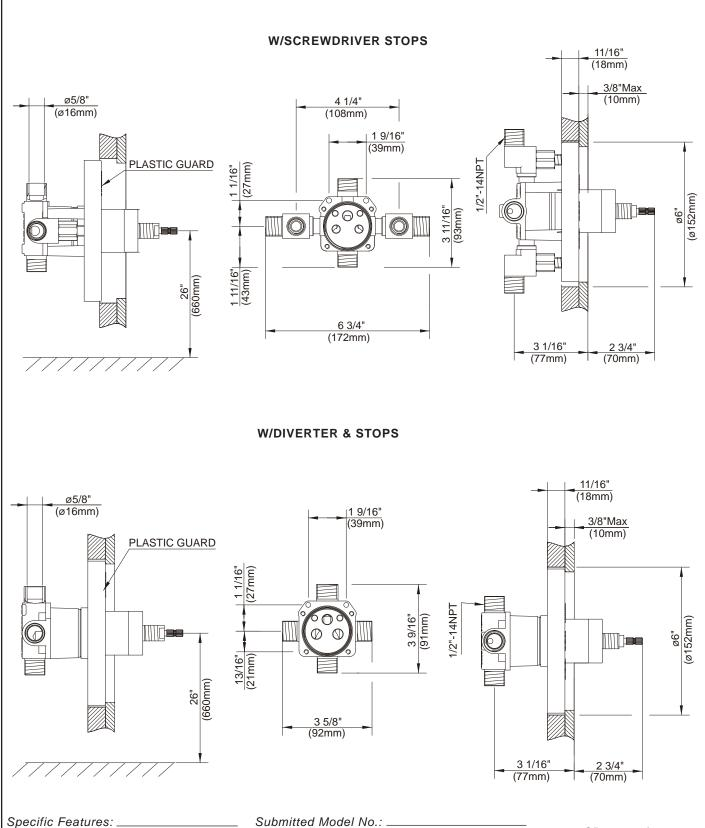
Danze, Inc., 2500 Internationale Parkway, Woodridge, IL 60517, USA WWW.DANZE.COM



SPECIFICATIONS

SINGLE HANDLE PRESSURE BALANCE TUB & SHOWER VALVES

Critical Dimensions : Rough-in valve D112000BT (w/stops) & D115000BT (w/o stops)



Danze, Inc., 2500 Internationale Parkway, Woodridge, IL 60517, USA WWW.DANZE.COM