

SPECIFICATIONS

TWO HANDLE CENTERSET LAVATORY FAUCET (Produced after 06.09.08)

Description

- 2 handle with all brass pop-up drain assembly
- · Cast brass spout
- Fits 1 1/8" to 1 3/8" diameter mounting hole

Flow & Valving

See Chart

Standards

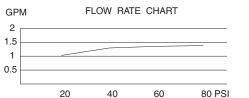
- ASME A112.18.1
- CSA B125
- NSF 61-9
- Listed IAPMO/UPC
- Energy policy act of 1992
- ADA Accessibility Guidelines for Buildings and Facilities - 4.27.4 Controls and Mechanisms &ি
- Manufactured in compliance with EPA High Efficiency Lavatory Faucet Specification

D301171 PLYMOUTH™

ځ

Available Colors & Finish

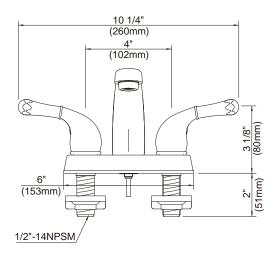
- Chrome
- Brushed Nickel (BN)
- Polished Brass (PBV)

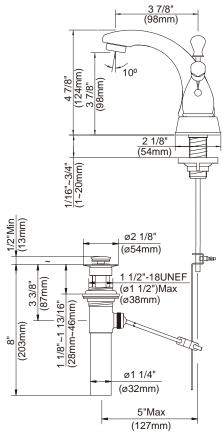




Warranty

Danze products are covered by a manufacturer's limited "lifetime" warranty for manufacturing defects.





Specific Features: _

Submitted Model No.: _