

SPECIFICATIONS

Available Colors & Finish

Brushed Nickel (BN)

Chrome

80 PSI

Ģ.

SINGLE HANDLE CENTERSET LAVATORY FAUCET (Produced after 06.25.08)

Description

- Single lever handle with all brass pop-up drain assembly
- Fits 1 1/8" to 1 3/8" diameter mounting hole

Flow & Valving

See Chart

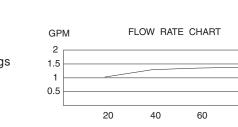
Standards

- ASME A112.18.1
- CSA B125
- NSF 61-9
- Listed IAPMO/UPC

1/2"-14NPSM

Specific Features:

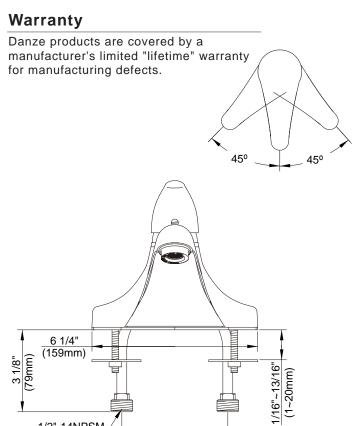
- Energy policy act of 1992
- ADA Accessibility Guidelines for Buildings and Facilities - 4.27.4 Controls and Mechanisms 🕭
- · Manufactured in compliance with EPA High Efficiency Lavatory Faucet Specification



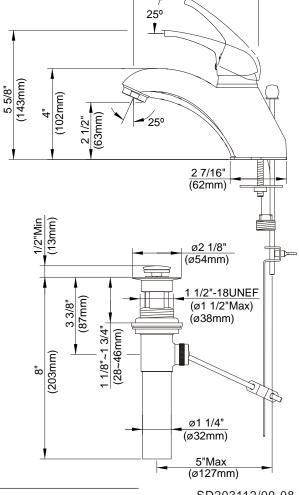
D203112

MELROSE™

5 7/16" (138mm)



4 (102mm)



Danze, Inc., 2500 Internationale Parkway, Woodridge, IL 60517, USA WWW.DANZE.COM

Submitted Model No.: _

SD203112/09-08.03