


PRODUCT SHEET **AZUR** 642 72" x 42" x 20"



THERMOMASSEUR® BATH	\$
THERMASENS [™] BATH	\$
SOAKER BATH	\$

THER	мома	SSEUF	(TMU)

Jets	50
1 heated backrest	included
Mia® Control	included
Geysair™*	\$
AromaCloud™	\$
Chromatherapy - LED*	\$

THERMASENS (TMSU)	
AromaCloud™	included
Chromatherapy - LED	included
WarmTouchShell™	included
2 DOT controls (standard location)	included

FEATURES INCLUDED			
Installation type	Drop-in & Alcove (3 walls)		
No. of bathers	1	Armrests	2
US gallons	73	Grab bars (color match)	2
Imp. gallons	61		

OPTIONAL UPCHARGE APPLICABLE COLORS Standards Biscuit Almond White Bone Optionals \$ Black Mexican Cashmere Sandbar Gray CONTROL (TMU ONLY) $MiaPlus^{\circledast} \ * (Included when purchasing this option)$ \$ MiaMulti® \$ SKIRTS MULTIFIT ELEGANCE SJ-1 Skirts \$ \$ \$ \$ \$ \$ Optional colors CLEAR ACRYLIC GRAB BARS With Chrome, Brass or Brushed nickel inserts \$ **DRAIN & OVERFLOW** 16" X 35" Chrome \$ White, Biscuit & Bone \$ Brass \$ \$ Brushed nickel, Polished nickel & Oil-rubbed bronze TILE FLANGE Ordered with bath, uninstalled \$ Factory-installed \$

SPECIFY COLOR FOR THE CONTROL, WHITE OR BISCUIT.



1 800 463.2187 **9** info@bainultra.com

From 8 a.m. to 8 p.m. Monday to Thursday (EST)
From 8 a.m. to 5 p.m. on Friday (EST)

AZUR 642 72" X 42" X 20"

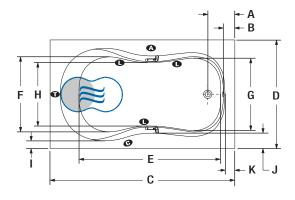
ACCESSORIES (OPTIONAL)

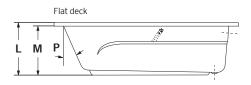
OTHER

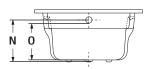
Optional tile flange (specify right or left).

TOTAL PRICE

\$







LETTER	DESCRIPTION	MEASUR
A	Outside edge to center drain	9 1/4'
В	Outside edge to overflow	3 5/8'
с	Total length	71 1/2'
D	Total width	41 7/8'
E	Bathing well length	56 1/2'
F	Bathing well width at seat area	28 7/8'
G	Bathing well width at foot area	27 3/4'
н	Bathing well width (narrowest point)	24 1/4'
I	Deck width (narrowest point)	3'
J	Deck width (widest point)	5 3/4'
к	Deck width at drain end	3 1/2'
L	Height from bottom of tub to top deck	20 1/4'
М	Height from bottom of tub to bottom of lip	18 3/4'
N	Height from drain to center of overflow	16 1/8'
0	Maximum water level	14 3/8'
Р	Slope of backrest	239

Indicates turbine position (TMU) Indicates heated backrest (TMU)

C Indicates control position when factory-installed

(
Indicates WarmTouchShell position (TMSU)
A Indicates AromaCloud position

When tiling flange is added, the AromaCloud will automatically be installed on the opposite side of the flange

TECHNICAL SPECIFICATIONS

Hot water supply required	Should be 70% of water capacity of tub or greater.	
Turbine	Access to the pump must be at least 18" X 22". Standard connection is 15 A. 120 V, 60 hz, dedicated line with a Ground-Fault Circuit Interrupter (GFCI). With Geysair, upgrade to 20 A. 120 V, 60 hz, dedicated line GFCI is needed. For any additional option with the Geysair, a second line is needed 15 A. 120 V, 60 hz, dedicated line with a GFCI. Air vent necessary: 2" X 4" minimum.	

Our products must be installed by certified professionals only and according to our Owner's Manual as well as federal, provincial/state and local building codes and regulations (www.bainultra.com/documentations).

The specifications shown indicate the outer edge dimension and the inside bathing capacity dimension measured at air jets' height. The manufacturer accepts a 1/4'' [0.64 cm] variance. There are variations on each product and specifications are subject to change as we improve upon our product as required. The dimensions needed for site preparation and structure building will differ. BainUltra® assumes no responsibility for preparatory work done prior to the product being on site.

Approx. shipping weight	143 lbs
Turbine power	755 W
Air heater	700 W

WARRANTY

Controls-LED-Geysair*	5 years
Bath & turbine*	20 years

*Some restrictions apply | www.bainultra.com/warranty

